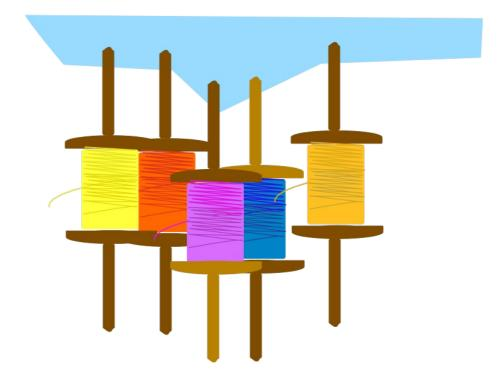
CS 261 Spring 2024

Mike Lam, Professor



Threads

Parallel computing

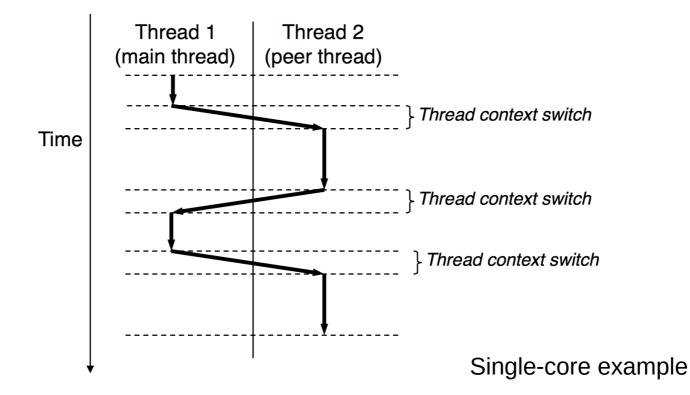
- Goal: concurrent or parallel computing
 - Take advantage of multiple hardware units to solve multiple problems simultaneously
- Motivations:
 - Maintain high utilization during slow I/O downtime
 - Maintain UI responsiveness during computation
 - Respond simultaneously to multiple realtime events
 - Split up a large problem and solve sub-pieces concurrently to achieve faster time-to-solution (strong scaling)
 - Solve larger problems by adding more hardware (weak scaling)

Parallel computing

- Process: currently-executing program
 - Private code and state (e.g., PC, stack and registers)
 - Private address space
- Thread: unit of execution or logical flow
 - Exists within the context of a single process
 - Shares code/data/heap/files w/ other threads
 - Keeps private PC, stack, and registers
 - Stacks are technically shared, but harder to access
 - (For our purposes, consider thread stacks to be private)

Threads

- One main thread for each process
 - Can create multiple peer threads



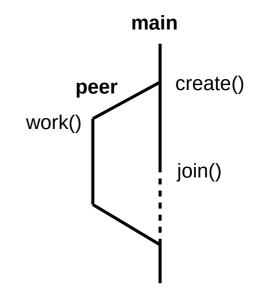
POSIX threads

• Pthreads – POSIX standard interface for threads in C

- Not part of the standard library
 - Requires "-lpthread" flag during linking
- pthread_create: spawn a new child thread
 - pthread_t struct for storing thread info
 - attributes (or NULL)
 - thread work routine (function pointer)
 - thread work routine parameter (void*, can be NULL)
- pthread_self: get current thread ID
- pthread_exit: terminate current thread
 - can also terminate implicitly by returning from the thread routine
- pthread_join: wait for another thread to terminate
 - requires a pthread_t to wait for

Threading example

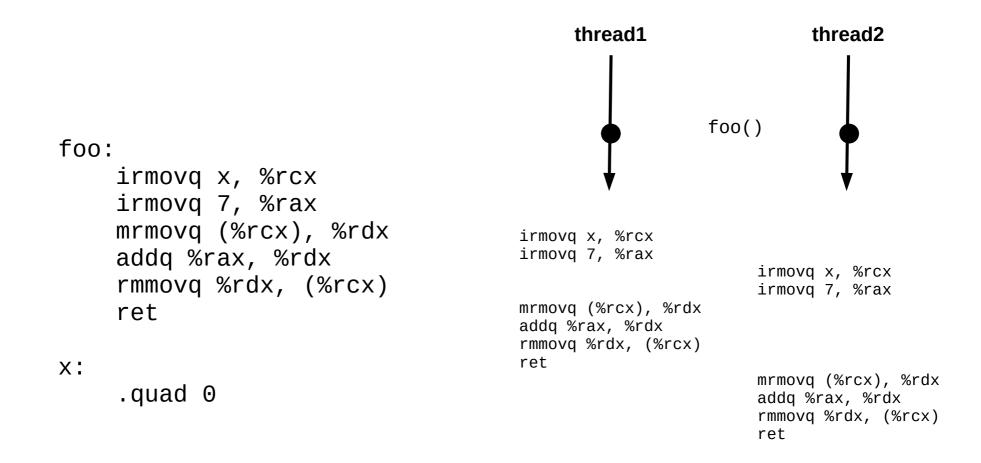
```
#include <stdio.h>
#include <pthread.h>
void* work (void* arg)
{
    printf("Hello from work routine!\n");
    return NULL;
}
int main ()
{
    printf("Spawning single child ...\n");
    pthread_t child;
    pthread_create(&child, NULL, work, NULL);
    pthread_join(child, NULL);
    printf("Done!\n");
    return 0;
}
```



Shared memory

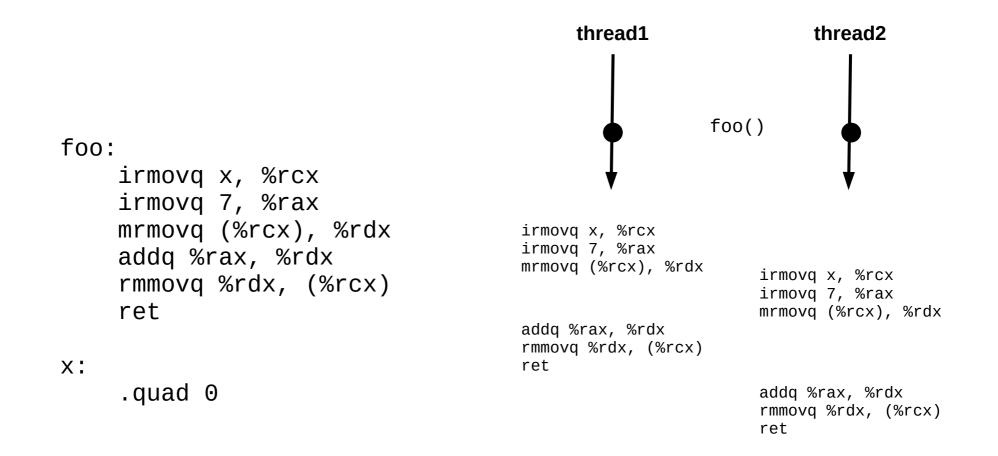
- Global variables (shared, single static copy)
 - Often used for communication between threads
 - Requires careful coordination
- Local "automatic" variables (multiple copies, one on each stack)
 - Technically still shared if in memory, but harder to access
 - Not shared if cached in register
 - Safer to assume they're private; this is conventional
- Local static variables (shared, single static copy)
 - Similar to global variables but with reduced scope
- **Heap**-allocated variables (shared, dynamic)
 - Requires coordination if threads share pointers to same memory

Issues with shared memory



This interleaving is ok.

Issues with shared memory



This one is not!

Issues with shared memory

- A program is non-deterministic when it can produce different outputs given the same inputs
- A data race occurs when correct output relies on a particular ordering during execution
- Deadlock occurs when threads or processes are blocked waiting on a condition that will never happen

Mutual exclusion

- Fixing a data race requires some form of mutual exclusion
 - Only one thread at a time should update shared memory
 - In Pthreads, this can be accomplished using either a mutex or a semaphore (more details in CS 361)
 - However, these mechanisms introduce overhead!
 - Threads must perform additional checks before updating memory
 - Some threads may have to pause and wait before they may continue
 - If not implemented carefully, the additional overhead may defeat the purpose of using multiple threads
 - Theme: Systems design requires tradeoffs
 - Theme: Details matter (a LOT!)
 - Efficient parallel and distributed computing can be very difficult

Automatic parallelism

- Wouldn't it be great if the compiler could automatically parallelize our programs?
 - This is a HARD problem
 - In some cases, it is (kind of) possible
 - Approach #1: code annotations in existing language
 - Example: OpenMP (CS 450, **CS 470**)
 - Approach #2: new language designed for parallelism
 - Example: HPF and Chapel (CS 430, CS 470)

OpenMP example

Chapel example

Processes vs. threads

- Process: currently-executing program
 - Private code and state (PC, stack, data, heap)
 - Created via system call (fork); parent and child continue from call site
 - **Private address space** not shared w/ other processes
 - Advantages: isolation, safety, and mutual exclusion
- Thread: unit of execution or logical flow
 - Private PC, registers, condition codes, and stack
 - Created via library call (pthread_create); child runs separate routine
 - Shared address space w/ other threads
 - Advantages: faster context switching, more shared resources

History of parallel systems

- Uniprogramming / batch (1950s) CS 261
 - One process at a time w/ complete control of CPU
 - Minimal OS (mostly for launching programs)
- Multiprogramming / multitasking / time sharing (1960s) CS 261, CS 450
 - Multiple processes taking turns on a single CPU
 - Increased utilization, lower response time
 - OS handles scheduling and context switching
- (Symmetric) multiprocessing (1970s) CS 361, CS 450, CS 470
 - Multiple processes share multiple CPUs or cores
 - Increased throughput, increased parallelism
 - OS handles scheduling, context switching, and communication
- Distributed processing (1980s and onward) CS 361, CS 470
 - Multiple processes share multiple computers
 - Massive scaling; OS no longer sufficient (other middleware required)

CS 261 Conclusion

- I hope you had a challenging but rewarding semester
 - Review the course objectives how did we do?
 - Be proud of your progress this semester!
- Good luck with the rest of your systems sequence!
 - I hope something we've covered this semester piqued your interest and that you will pursue that with your advanced systems elective
 - Perhaps I will see you again in CS 432 or CS 470!

return EXIT_SUCCESS;